CONTRACT COMPLIANCE REPORT INDEX Months of July – August 2024

SUBJECT	DESCRIPTION	PAGE NUMBER
Contract Compliance Program Operations Report	Operations Report July and August 2024	1-20

Delaware River Joint Toll Bridge Commission Months of July – August 2024

TABLE OF CONTENTS

IBE PROGRAM

		PAGES
•	IBE Program Overview	3
•	Compliance IBE Scores Overview	4
•	IBE Summary Reports	5
•	Active Construction Projects Payments, Workforce & Ethnicity Utilization Scores	6-7
•	Active Professional Projects Payments Detail and Scores	8-9
•	Completed Construction Projects Payments, Workforce & Ethnicity Utilization Scores	10-14
•	Completed Professional Projects Payments Detail and Scores	15-16
	MWSBE Program	
•	MWSBE Minority (7%), Women (3%), and Small Business (25%) Enterprise Program Overview	17
•	MWSBE Program Commitments for Professional and Construction (Active & Completed Pie Charts)	18
•	MWSBE Professional & Construction Projects Final Commitment	19-20

IBE PROGRAM OVERVIEW

The Delaware River Joint Toll Bridge Commission (Commission) established an IBE Program (MBE/WBE/SBE/DBE/DsBE/VBE) with a target of 25% for all Professional Services and Construction Contracts awarded by the Commission effective July 1, 2014. To date, the Commission has awarded (99) contracts with the IBE Program requirements. Currently, there are (43) active projects and (56) completed projects.

IBE Program Requirements

The Commission began using Elation Systems effective January 2017, as the online system for Payment Verification and Certified Payroll Reporting (CPR). All contracts awarded by the Commission to a Prime Consultant/Prime Contractor and their Subconsultants and Subcontractors use this service free of charge. Online training is available to vendors on how to use Elation Systems. The Contract Compliance Department and Elation Support Staff are available to assist all users.

The Contract Compliance Department (CCD) monitors, posts and reports data in regards to all payments. The CCD also reviews all Certified Payrolls submitted into Elation Systems.

The following are all mandatory requirements:

Company On-Line Registration:

- i. All Primes must register their company and activate an account in Elation Systems; and
- ii. All Primes must also ensure that all Subconsultants and Subcontractors register their company and activate an account in Elation Systems.

Payment Verification:

- i. Prime Contractors must post all payments to their Subconsultants and/or Subcontractors in Elation Systems; and
- ii. Prime Contractors and their Subconsultants and/or Subcontractors must confirm all payments received in Elation Systems.

Certified Payroll Reporting:

- i. All Prime Contractors are responsible for assigning someone from their staff with the responsibility to review, approve, and upload their CPR(s) on a weekly basis into Elation Systems; and
- ii. All Prime Contractors must also ensure that their Subcontractors upload their CPR(s) on a weekly basis into Elation Systems.

Prime Consultants / Contractors IBE Target performance will be displayed / available on the Commission's public website.

Contract Compliance Department Compliance IBE Scores Overview

The Commission through its Contract Compliance Department has instituted a Compliance Score Ranking that will be included in the Monthly Contract Compliance Report for all Professional Services and Construction Projects.

The Compliance Score Ranking is an ongoing summary of data presented on Active and Completed contracts, which includes the tracking of payments from Prime Consultants and Contractors to IBE Subconsultants and Subcontractors, and the Prime Contractors Workforce Utilization. The Scores will illustrate the progress and participation to meet the Targets by Prime Consultants and Contractors as part of the IBE program.

The complete and timely reporting of payments and certified payrolls to the Elation Systems by the Prime Consultants and Prime Contractors, and their Subconsultants and Subcontractors, will assist the Prime Consultant and Prime Contractor in tracking the data to meet their targets.

Accordingly, each Prime will also be given a final grade at the completion of each project. Additionally, the data will be uploaded onto the Commission's public website on a monthly basis. *The Score(s) are factored using the following criteria:*

IBE PAYMENTS

The payments by the Prime Consultant / Contractor to each of their IBE Subconsultants / Subcontractors will be calculated based on the criteria set by the Commission's 25% IBE Target.

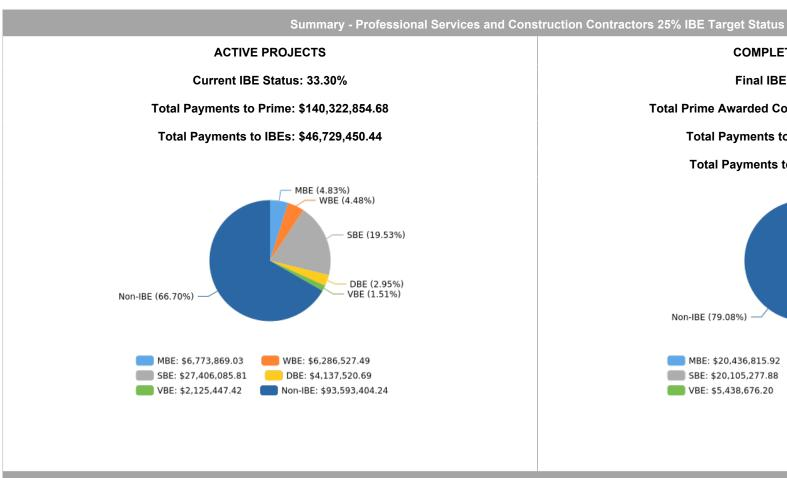
WORKFORCE TILIZATION

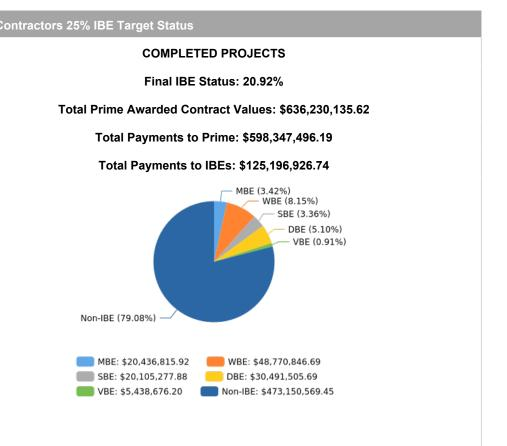
Workforce utilization contains 2 levels of scoring and documents the hourly employee utilization by workforce type, ethnicity and gender.

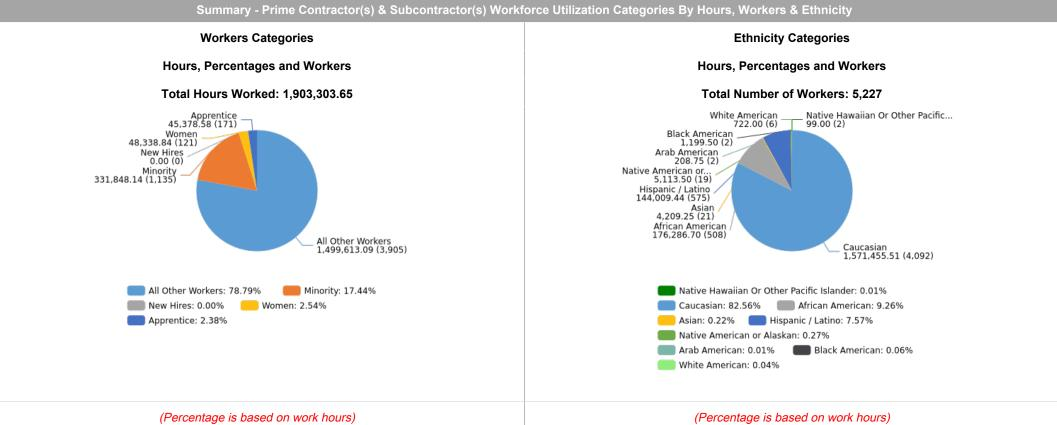
IBE Payments Legend											
Score Rankings	IBE Commitment Participation										
A+	45% & above										
A	35% to 44.9%										
B+	30% to 34.9%										
В	25% to 29.9%										
C+	20% to 24.9%										
С	15% to 19.9%										
D+	10% to 14.9%										
D	5% to 9.9%										
F	4.9% & below										

Work	Workforce Utilization Legend													
Score	Workforce	Ethnicity &												
Rankings	Commitment	Gender												
	Participation	Participation												
A+	30% & above	25% & a above												
A	25% to 29.9%	15% to 24.9%												
B+	20% to 24.9%	over 15%												
В	15% to 19.9%	10% to 14.9%												
C+	10% to 14.9%	over 10%												
С	10% to 14.9%	7.5% to 9.9%												
D+	5% to 9.9%	over 7.5%												
D	5% to 9.9%	5% to 7.4%												
F	4.9% & below	4.9% & below												

Meeting of September 30, 2024







Active Professional & Construction Projects Payment Summary	Contract Value	Prime P / T / D	IBE P / T / D	IBE Actual	Score
Professional and Construction Projects Totals	\$232,197,112.78	\$140,322,854.68	\$46,729,450.44	33.30%	B+
Professional Services Projects Totals	\$79,602,990.42	\$56,642,266.34	\$16,632,945.59	29.36%	В
Completed Professional & Construction Projects Payment Summary	Contract Value	Prime P / T / D	IBE P / T / D	IBE Actual	Score
Professional and Construction Projects Totals	\$636,230,135.62	\$598,347,496.19	\$125,196,926.74	20.92%	C+
Professional Services Projects Totals	\$63,333,004.07	\$56,289,289.66	\$16,788,037.21	29.82%	В

	ACTIVE CONSTRUCTION PROJECTS													
	Payments Summary						Workforce Hours Summary 22.72%					ity Partic	ipation	Summary
Total Contracts Value	Total Prime P / T / D	Total IBE P / T / D	Total IBE %	Payments Score (Total IBE Payments)	Total Number of Workers	Total Hours Worked	Caucasian Hours	Total Minority Hours	Total Women Hours	Workforce Score (Total Hours Worked)	Caucasian %	Minority %	0/	Ethnicity Score (Total Participation)
\$152,594,122.36	\$83,680,588.34	\$30,096,504.85	35.97%	Α	916	173,475.20	136,196.95	37,278.25	2,130.34	B+	78.51%	21.49%	1.23%	Α

	COMPLETED CONSTRUCTION PROJECTS													
	Payments Summary						force Hour	s Summary	/ 19.70%		Ethnic	ity Partic	ipation	Summary
Total Contracts Value	Total Prime P / T / D	Total IBE P / T / D	Total IBE %	Payments Score (Total IBE Payments)	Total Number of Workers	Total Hours Worked	Caucasian Hours	Total Minority Hours	Total Women Hours	Workforce Score (Total Hours Worked)	Caucasian %	Minority %	Women %	Ethnicity Score (Total Participation)
\$572,897,131.55	\$542,058,206.53	\$108,408,889.53	20.00%	C+	4435	1,729,828.45	1,435,258.56	294,569.89	46,208.50	В	82.97%	17.03%	2.67%	Α

Page 1 of 12

Meeting of September 30, 2024

Active Construction Projects - Summary's & Scores (IBE Payments, Workforce Hours & Ethnicity Participation)

Date: From 07/01/2014 To 08/31/2024

IBE Payme	nts Legend
Score Rankings	IBE Commitment Participation
A+	45% & above
Α	35% to 44.9%
B+	30% to 34.9%
В	25% to 29.9%
C+	20% to 24.9%
С	15% to 19.9%
D+	10% to 14.9%
D	5% to 9.9%
F	4.9% & below

Total of all Primes Contract Values \$152,594,122.36

Total Payments to all Primes \$83,680,588.34

Total Payments to all IBEs \$30,096,504.85

IBE Target 25.00%

IBE Actual 35.97%

	Workforce Utilization Legend												
Score Rankings	Workforce Commitment Participation	Ethnicity & Gender Participation											
A+	30% & above	25% & above											
Α	25% to 29.9%	15% to 24.9%											
B+	20% to 24.9%	over 15%											
В	15% to 19.9%	10% to 14.9%											
C+	10% to 14.9%	over 10%											
С	10% to 14.9%	7.5% to 9.9%											
D+	5% to 9.9%	over 7.5%											
D	5% to 9.9%	5% to 7.4%											
F	4.9% & below	4.9% & below											

	ACTIVE CONSTRUCTION PROJECTS														
Payments Summary						Work	cforce Hour	s Summary	y 22.72%		Ethnic	ity Partic	ipation	Summary	
Total Contracts Value	Total Prime P / T / D	Total IBE P / T / D	Total IBE %	Payments Score (Total IBE Payments)	Total Number of Workers	Total Hours Worked	Caucasian Hours	Total Minority Hours	Total Women Hours	Workforce Score (Total Hours Worked)	Caucasian %	Minority %	Women %	Ethnicity Score (Total Participation)	
\$152,594,122.36	\$83,680,588.34	\$30,096,504.85	35.97%	А	916	173,475.20	136,196.95	37,278.25	2,130.34	B+	78.51%	21.49%	1.23%	A	

T-519	T-519A BRACY CONSTRUCTION, INC. / Southern Operations and Maintenance Facilities Improvements - Trenton Morrisville, Langhorne, and New Hope														
Payments Summary						Workforce Hours Summary 13.93%					Ethnic	Ethnicity Participation Summary			
Total Contracts Value	Total Prime P / T / D	Total IBE P / T / D	Total IBE %	Payments Score (Total IBE Payments)	Total Number of Workers	Total Hours Worked	Caucasian Hours	Total Minority Hours	Total Women Hours	Workforce Score (Total Hours Worked)	Caucasian %	Minority %	Women %	Ethnicity Score (Total Participation)	
\$58,935,181.25	\$41,855,715.39	\$6,317,908.39	15.09%	С	446	77,263.45	66,741.95	10,521.50	240.84	С	86.38%	13.62%	0.31%	В	

	T-746A ROAD-CON, INC. / Trenton Morrisville TB Roadway repaving and Deck Sealing Improvements														
Payments Summary						Workforce Hours Summary 25.00%					Ethnic	ity Partic	ipation	Summary	
Total Contracts Value	Total Prime P / T / D	Total IBE P / T / D	Total IBE %	Payments Score (Total IBE Payments)	Total Number of Workers	Total Hours Worked	Caucasian Hours	Total Minority Hours	Total Women Hours	Workforce Score (Total Hours Worked)	Caucasian %	Minority %	Women %	Ethnicity Score (Total Participation)	
\$5,980,564.55	\$-	\$-	0.00%	N/A	5	64.00	48.00	16.00	0.00	Α	75.00%	25.00%	0.00%	A+	

	T-766	CRISDEL G	ROUP, II	NC. / I-78 NJ	Roadway	Rehabilita	ition and Po	ower & Co	mmunicati	ion Infrastruc	ture Improv	vements		
	Paymer	nts Summary				Worl	rforce Hour	s Summary	y 18.72%		Ethnic	ity Partic	ipation	Summary
Total Contracts Value	Total Prime P / T / D	Total IBE P / T / D	Total IBE %	Payments Score (Total IBE Payments)	Total Number of Workers	Total Hours Worked	Caucasian Hours	Total Minority Hours	Total Women Hours	Workforce Score (Total Hours Worked)	Caucasian %	Minority %	Women %	Ethnicity Score (Total Participation)
\$23,530,677.00	\$7,405,417.68	\$2,245,557.46	30.32%	B+	40	6,151.00	4,999.50	1,151.50	0.00	В	81.28%	18.72%	0.00%	Α

				TS-590A J.	D. ECKM	AN, INC. / N	Northampto	n St. TSB F	Rehabilitat	tion				
	Paymer	nts Summary				Work	force Hour	s Summary	y 22.68%		Ethnic	ity Partic	ipation	Summary
Total Contracts Value	Total Prime P / T / D	Total IBE P / T / D	Total IBE %	Payments Score (Total IBE Payments)	Total Number of Workers	Total Hours Worked	Caucasian Hours	Total Minority Hours	Total Women Hours	Workforce Score (Total Hours Worked)	Caucasian %	Minority %	Women %	Ethnicity Score (Total Participation)
\$15,487,427.50	\$14,778,822.04	\$3,917,310.23	26.51%	В	111	35,867.50	27,733.25	8,134.25	0.00	B+	77.32%	22.68%	0.00%	A

			TS-694	A ANSELMI	& DeCIC	CO (IBE) /	New Hope I	_ambertvill	le TSB Rel	nabilitation				
	Paymer	nts Summary				Worl	kforce Hour	s Summar	y 55.79%		Ethnic	ity Partic	ipation	Summary
Total Contracts Value	Total Prime P / T / D	Total IBE P / T / D	Total IBE %	Payments Score (Total IBE Payments)	Total Number of Workers	Total Hours Worked	Caucasian Hours	Total Minority Hours	Total Women Hours	Workforce Score (Total Hours Worked)	Caucasian %	Minority %	Women %	Ethnicity Score (Total Participation)
\$25,072,471.06	\$8,966,371.07	\$8,966,371.07	100.00%	A+	79	21,831.00	9,651.00	12,180.00	0.00	A+	44.21%	55.79%	0.00%	A+

		TTS-734A	MOUNT	CONSTRUC	CTION CO	., INC. (IBE	E) / JOC - Br	idge, High	way & Civ	il Work - Nort	h Region			
	Paymen	its Summary				Worl	cforce Hour	s Summary	y 26.06%		Ethnic	ity Partic	cipation	Summary
Total Contracts Value	Total Prime P / T / D	Total IBE P / T / D	Total IBE %	Payments Score (Total IBE Payments)	Total Number of Workers	Total Hours Worked	Caucasian Hours	Total Minority Hours	Total Women Hours	Workforce Score (Total Hours Worked)	Caucasian %	Minority %	Women %	Ethnicity Score (Total Participation)
\$7,000,000.00	\$6,962,308.81	\$6,962,308.81	100.00%	A+	148	22,616.75	18,589.25	4,027.50	1,866.50	Α	82.19%	17.81%	8.25%	А

Meeting of September 30, 2024

Active Construction Projects - Summary's & Scores (IBE Payments, Workforce Hours & Ethnicity Participation)

Date: From 07/01/2014 To 08/31/2024

IBE Payme	ents Legend
Score Rankings	IBE Commitment Participation
A+	45% & above
Α	35% to 44.9%
B+	30% to 34.9%
В	25% to 29.9%
C+	20% to 24.9%
С	15% to 19.9%
D+	10% to 14.9%
D	5% to 9.9%
F	4.9% & below

Total of all Primes Contract Values \$152,594,122.36

Total Payments to all Primes \$83,680,588.34

Total Payments to all IBEs \$30,096,504.85

IBE Target 25.00%

IBE Actual 35.97%

1	Workforce Utilizatio	on Legend
Score Rankings	Workforce Commitment Participation	Ethnicity & Gender Participation
A+	30% & above	25% & above
Α	25% to 29.9%	15% to 24.9%
B+	20% to 24.9%	over 15%
В	15% to 19.9%	10% to 14.9%
C+	10% to 14.9%	over 10%
С	10% to 14.9%	7.5% to 9.9%
D+	5% to 9.9%	over 7.5%
D	5% to 9.9%	5% to 7.4%
F	4.9% & below	4.9% & below

		TTS-735A	MOUNT	CONSTRUC	CTION CO	., INC. (IBE	E) / JOC - Br	idge, High	way & Civi	il Work - Sout	h Region			
	Paymer	nts Summary				Worl	kforce Hour	s Summary	y 16.37%		Ethnic	ity Partic	ipation	Summary
Total Contracts Value	Total Prime P / T / D	Total IBE P / T / D	Total IBE %	Payments Score (Total IBE Payments)	Total Number of Workers	Total Hours Worked	Caucasian Hours	Total Minority Hours	Total Women Hours	Workforce Score (Total Hours Worked)	Caucasian %	Minority %	Women %	Ethnicity Score (Total Participation)
\$2,500,000.00	\$1,687,048.89	\$1,687,048.89	100.00%	A+	82	6,340.00	5,325.00	1,015.00	23.00	В	83.99%	16.01%	0.36%	A

		TTS-783A	J. FLET	CHER CREA	MER & S	ON, INC. /	On-Call Bea	am Guide F	Rail and At	tenuator Rep	lacement			
	Paymen	its Summary				Work	kforce Hour	s Summary	y 41.30%		Ethnic	ity Partic	ipation	Summary
Total Contracts Value	Total Prime P / T / D	Total IBE P / T / D	Total IBE %	Payments Score (Total IBE Payments)	Total Number of Workers	Total Hours Worked	Caucasian Hours	Total Minority Hours	Total Women Hours	Workforce Score (Total Hours Worked)	Caucasian %	Minority %	Women %	Ethnicity Score (Total Participation)
\$2,087,801.00	\$-	\$ -	0.00%	N/A	33	563.00	330.50	232.50	0.00	A+	58.70%	41.30%	0.00%	A+

		TTS-784	A MOUN	IT CONSTRU	ICTION C	O., INC. / J	OC - Bridge	e, Highway	, and Civil	Work - North	Region			
	Paymer	nts Summary				Wor	kforce Hou	rs Summar	y 0.00%		Ethnic	ity Partic	ipation	Summary
Total Contracts Value	Total Prime P / T / D	Total IBE P / T / D	Total IBE %	Payments Score (Total IBE Payments)	Total Number of Workers	Total Hours Worked	Caucasian Hours	Total Minority Hours	Total Women Hours	Workforce Score (Total Hours Worked)	Caucasian %	Minority %	0/_	Participation)
\$3,000,000.00	\$-	\$-	0.00%	N/A	0	0.00	0.00	0.00	0.00	N/A	0.00%	0.00%	0.00%	N/A

		TTS-785	NUOM A	IT CONSTRU	ICTION C	O., INC. / J	OC - Bridge	, Highway,	and Civil	Work - South	Region			
	Payments Summary						kforce Hou	rs Summar	y 0.00%		Ethnic	ity Partic	ipation	Summary
Total Contracts Value	Total Prime P / T / D	Total IBE P / T / D	Total IBE %	Payments Score (Total IBE Payments)	Total Number of Workers	Total Hours Worked	Caucasian Hours	Total Minority Hours	Total Women Hours	Workforce Score (Total Hours Worked)	Caucasian %	Minority %	Women %	Participation)
\$3,000,000.00	\$-	\$-	0.00%	N/A	0	0.00	0.00	0.00	0.00	N/A	0.00%	0.00%	0.00%	N/A

		TTS-7	86A MO	UNT CONST	RUCTION	CO., INC.	/ JOC - Bui	Iding and I	Facility Wo	ork - North Re	gion			
	Paymen	ts Summary				Wor	kforce Hou	rs Summar	y 0.00%		Ethnic	ity Partic	ipation	Summary
Total Contracts Value	Total Prime P / T / D	Total IBE P / T / D	Total IBE %	Payments Score (Total IBE Payments)	Total Number of Workers	Total Hours Worked	Caucasian Hours	Total Minority Hours	Total Women Hours	Workforce Score (Total Hours Worked)	Caucasian %	Minority %	Women %	Participation)
\$3,000,000.00	\$-	\$-	0.00%	N/A	0	0.00	0.00	0.00	0.00	N/A	0.00%	0.00%	0.00%	N/A

		T	TS-787A	A.P. CONST	RUCTION	N, INC. / JC	C - Buildin	g and Facil	ity Work -	South Region	n			
	Paymen	ts Summary				Wor	kforce Hou	rs Summar	y 0.00%		Ethnic	ity Partic	ipation	Summary
Total Contracts Value	Total Prime P / T / D	Total IBE P / T / D	Total IBE %	Payments Score (Total IBE Payments)	Total Number of Workers	Total Hours Worked	Caucasian Hours	Total Minority Hours	Total Women Hours	Workforce Score (Total Hours Worked)	Caucasian %	Minority %	0/_	Ethnicity Score (Total Participation)
\$3,000,000.00	\$2,024,904.46	\$-	0.00%	F	19	2,778.50	2,778.50	0.00	0.00	F	100.00%	0.00%	0.00%	F

Meeting of September 30, 2024

Active Professional Services Projects Payments Detail Report

Date: From 07/01/2014 To 08/31/2024

IBE Pay	IBE Payments Legend											
Score Rankings	IBE Commitment Participation											
A+	45% & above											
Α	35% to 44.9%											
B+	30% to 34.9%											
В	25% to 29.9%											
C+	20% to 24.9%											
С	15% to 19.9%											
D+	10% to 14.9%											
D	5% to 9.9%											
F	4.9% & below											

		Summary	Contract Value	Prime P / T / D	IBE P / T / D	IBE Actual	Score
Profession	al and C	Construction Projects Totals	\$232,197,112.78	\$140,322,854.68	\$46,729,450.44	33.30%	B+
Profes	sional S	Services Projects Totals	\$79,602,990.42	\$56,642,266.34	\$16,632,945.59	29.36%	В
Prime Consultants	IBE Firm	Project Title	Contract Value	Prime P / T / D	IBE P / T / D	IBE Actual	Score
Gannett Fleming Inc Camp Hill, PA		C-519A GANNETT FLEMING ARCHITECTS, INC. / Southern Operations & Maintenance Facilities Improvements - Consulting Engineer Agreement	\$4,848,884.54	\$4,768,643.56	\$1,158,885.33	24.30%	C+
Greenman-Pedersen, Inc.		C-590A GREENMAN-PEDERSEN, INC. / Northampton St. TSB Rehabilitation - Preliminary, Final and Post Design - Consulting Engineer Agreement	\$1,504,783.15	\$1,438,801.81	\$540,453.22	37.56%	Α
WSP USA, Inc PHILADELPHIA, PA		C-642A WSP USA, INC. / Uhlerstown Frenchtown TSB Rehabilitation - Preliminary, Final and Post Design - Consulting Engineer Agreement	\$1,771,189.56	\$368,101.57	\$-	0.00%	F
Michael Baker International, Inc.		C-660A MICHAEL BAKER, JR., INC. / SFB Replacement Project Final Design Services - Consulting Engineer Agreement	\$33,626,658.74	\$33,539,647.35	\$6,808,784.95	20.30%	C+
Greenman-Pedersen, Inc.		C-694A GREENMAN-PEDERSEN, INC. / New Hope Lambertville TSB Rehabilitation - Preliminary, Final and Post Design - Consulting Engineer Agreement	\$1,895,134.27	\$1,317,361.75	\$605,769.91	45.98%	A+
French & Parrello Associates (IBE Prime)	VBE	C-696B FRENCH & PARRELLO ASSOCIATES, P.A. / TOA - Facilities - NJ - Consulting Engineer Agreement	\$500,000.00	\$139,135.60	\$139,135.60	100.00%	A+
HDR Engineering, Inc Pittsburgh, PA		C-697A HDR ENGINEERING, INC. / Preliminary Engineering and Environmental Documentation for the Washington Crossing Bridge Replacement - Consulting Engineer Agreement	\$8,061,761.62	\$-	\$-	0.00%	N/A
Johnson, Mirmiran and Thompson, Inc.		C-716A JOHNSON, MIRMIRAN & THOMPSON / TOA - Facilities - Consulting Engineer Agreement	\$500,000.00	\$302,443.62	\$48,594.97	16.07%	С
The Gordian Group, Inc.		C-727A THE GORDIAN GROUP, INC. / JOC - Program Manager Consultant - Consulting Engineer Agreement	\$1,450,000.00	\$1,276,083.10	\$729,008.62	57.13%	A+
Rummel, Klepper and Kahl, LLP		C-728A RUMMEL, KLEPPER & KAHL / TOA - Electric Toll Collection / Tolling - PA - Consulting Engineer Agreement	\$500,000.00	\$493,666.88	\$108,341.04	21.95%	C+
French & Parrello Associates (IBE Prime)	VBE	C-729A FRENCH & PARRELLO ASSOCIATES, P.A. / TOA - Facilities - NJ - Consulting Engineer Agreement	\$500,000.00	\$99,472.30	\$99,472.30	100.00%	A+
Arora and Associates, P.C. (IBE Prime)	MBE	C-732A ARORA AND ASSOCIATES, PC. (IBE) / TOA - Structural / Civil - NJ - Consulting Engineer Agreement	\$1,000,000.00	\$788,087.07	\$788,087.07	100.00%	A+
WSP/PARSONS BRINCKERHOFF,INC		C-750A WSP USA, INC. / TOA - Structural / Civil - Consulting Engineer Agreement	\$1,000,000.00	\$756,100.55	\$125,019.51	16.53%	С
Traffic Planning and Design, Inc.		C-751A TRAFFIC PLANNING AND DESIGN, INC. / TOA - Construction Inspection - Consulting Engineer Agreement	\$500,000.00	\$347,365.32	\$30,950.72	8.91%	D
Rummel, Klepper and Kahl, LLP		C-754A RUMMEL, KLEPPER & KAHL, LLP / New Hope Lambertville TB All Electronic Tolling (AET) Conversion Design - Consulting Engineer Agreement	\$1,277,452.16	\$-	\$-	0.00%	N/A
Pickering, Corts & Summerson, Inc. (IBE Prime)	SBE	C-757A-1 PICKERING, CORTS & SUMMERSON / Professional Engineering Services for 2023-2024 Annual Inspections - Consulting Engineer Agreement	\$748,898.24	\$561,583.33	\$561,583.33	100.00%	A+
Naik Consulting Group, P.C. (IBE Prime)	DBE	C-759A NAIK CONSULTING GROUP, PC (IBE) / TOA - Structural / Civil - Consulting Engineer Agreement	\$1,000,000.00	\$668,301.41	\$668,301.41	100.00%	A+
Remington & Vernick		C-760A REMINGTON & VERNICK ENGINEERS, INC. / TOA - Construction Management Services - Consulting Engineer Agreement	\$500,000.00	\$303,055.81	\$60,290.60	19.89%	С
Pennoni Associates Inc		C-761A PENNONI ASSOCIATES, INC. / Traffic Engineering Consultant 2021-2022 Annual Reports - Consulting Engineer Agreement	\$120,000.00	\$70,286.52	\$-	0.00%	F
Arora and Associates, P.C. (IBE Prime)	MBE	C-766A ARORA & ASSOCIATES, PC / I-78 NJ Roadway Rehabilitation and Power & Communication Infrastructure - Final and Post Design - Consulting Engineer Agreement	\$2,900,943.54	\$2,250,715.32	\$2,250,715.32	100.00%	A+
Traffic Planning and Design, Inc.		C-769A TRAFFIC PLANNING & DESIGN, INC. / TOA - Structural / Civil - Consulting Engineer Agreement	\$1,000,000.00	\$656,998.09	\$5,250.00	0.80%	F
Rummel, Klepper and Kahl, LLP		C-770A RUMMEL, KLEPPER & KAHL, LLP / TOA - Electronic Toll Collection / Tolling - Consulting Engineer Agreement	\$750,000.00	\$342,035.59	\$-	0.00%	F
French & Parrello Associates		C-771A FRENCH & PARRELLO ASSOCIATES, P.A. / TOA - Facilities - Consulting Engineer Agreement	\$1,000,000.00	\$513,789.00	\$127,736.82	24.86%	C+

^{*}Met or Exceeded the Target

Page 4 of 12

^{*}Did Not Meet the Target

^{*}P/T/D = Paid To Date

Meeting of September 30, 2024

Active Professional Services Projects Payments Detail Report

Date: From 07/01/2014 To 08/31/2024

IBE Payments Legend											
Score Rankings	IBE Commitment Participation										
A+	45% & above										
Α	35% to 44.9%										
B+	30% to 34.9%										
В	25% to 29.9%										
C+	20% to 24.9%										
С	15% to 19.9%										
D+	10% to 14.9%										
D	5% to 9.9%										
F	4.9% & below										

Prime Consultants	IBE Firm	Project Title	Contract Value	Prime P / T / D	IBE P / T / D	IBE Actual	Score
KS Engineers, P.C. (IBE Prime)	MBE	C-772A KS ENGINEERS, PC / TOA - Construction Inspection - Consulting Engineer Agreement	\$500,000.00	\$-	\$-	0.00%	N/A
IH Engineers, P.C. (IBE Prime)	SBE	C-782A IH ENGINEERS, PC (IBE) / Underwater Substructure Improvement Design - All Regions - Professional Engineering Services Agreement	\$1,866,074.12	\$675,024.05	\$675,024.05	100.00%	A+
Traffic Planning and Design, Inc.		C-788A TRAFFIC PLANNING & DESIGN, INC. / TOA - Structural / Civil - Consulting Engineer Agreement	\$1,000,000.00	\$85,938.74	\$-	0.00%	F
Pennoni Associates Inc		C-789A PENNONI ASSOCIATES, INC. / TOA - Consulting Engineer Agreement	\$500,000.00	\$-	\$-	0.00%	N/A
Joseph Jingoli & Son, Inc.		CM-519A JOSEPH JINGOLI & SON, INC. / Southern Operations & Maintenance Facilities Improvements - Consulting Engineer Agreement	\$3,611,070.08	\$2,659,773.18	\$697,976.10	26.24%	В
Johnson, Mirmiran and Thompson, Inc.		CM-590A JOHNSON, MIRMIRAN AND THOMPSON, INC. / Northampton St. TSB Rehabilitation - CM / CI Services - Consulting Engineer Agreement	\$1,554,968.16	\$1,267,128.49	\$325,198.53	25.66%	В
Urban Engineers, Inc.		CM-694A URBAN ENGINEERS, INC. / New Hope Lambertville TSB Rehabilitation - CM / CI Services - Consulting Engineer Agreement	\$1,209,964.08	\$463,984.18	\$48,805.69	10.52%	D+
Greenman-Pedersen, Inc.		CM-766A GREENMAN-PEDERSEN, INC. / I-78 NJ Roadway Rehabilitation and Power & Communication Infrastructure Improvements - CM / CI Services - Consulting Engineer Agreement	\$2,405,208.16	\$488,742.15	\$29,560.50	6.05%	D

*Met or Exceeded the Target

*Did Not Meet the Target

*P/T/D = Paid To Date

Meeting of September 30, 2024

Completed Construction Projects - Summary's & Scores (IBE Payments, Workforce Hours & Ethnicity Participation)

Date: From 07/01/2014 To 08/31/2024

IBE Payme	ents Legend
Score Rankings	IBE Commitment Participation
A+	45% & above
Α	35% to 44.9%
B+	30% to 34.9%
В	25% to 29.9%
C+	20% to 24.9%
С	15% to 19.9%
D+	10% to 14.9%
D	5% to 9.9%
F	4.9% & below

Total of all Primes Contract Values \$572,897,131.55

Total Payments to all Primes \$542,058,206.53

Total Payments to all IBEs \$108,408,889.53

IBE Target 25.00%

IBE Actual 20.00%

	Workforce Utilization Legend												
Score Rankings	Workforce Commitment Participation	Ethnicity & Gender Participation											
A+	30% & above	25% & above											
Α	25% to 29.9%	15% to 24.9%											
B+	20% to 24.9%	over 15%											
В	15% to 19.9%	10% to 14.9%											
C+	10% to 14.9%	over 10%											
С	10% to 14.9%	7.5% to 9.9%											
D+	5% to 9.9%	over 7.5%											
D	5% to 9.9%	5% to 7.4%											
F	4.9% & below	4.9% & below											

	COMPLETED CONSTRUCTION PROJECTS													
	Payments Summary				Workforce Hours Summary 19.70%						Ethnicity Participation Summary			
Total Contracts Value	Total Prime P / T / D	Total IBE P / T / D	Total IBE %	Payments Score (Total IBE Payments)	Total Number of Workers	Total Hours Worked	Caucasian Hours	Total Minority Hours	Total Women Hours	Workforce Score (Total Hours Worked)	Caucasian %	Minority %	Women %	Ethnicity Score (Total Participation)
\$572,897,131.55	\$542,058,206.53	\$108,408,889.53	20.00%	C+	4435	1,729,828.45	1,435,258.56	294,569.89	46,208.50	В	82.97%	17.03%	2.67%	Α

	DB-540A/B TRANSCORE - Electronic Toll Collection System Replacement - Design, Build & Maintain														
	Paymer	ts Summary			Workforce Hours Summary 53.31%						Ethnic	Ethnicity Participation Summary			
Total Contracts Value	Total Prime P / T / D	Total IBE P / T / D	Total IBE %	Payments Score (Total IBE Payments)	Total Number of Workers	Total Hours Worked	Caucasian Hours	Total Minority Hours	Total Women Hours	Workforce Score (Total Hours Worked)	Caucasian %	Minority %	Women %	Ethnicity Score (Total Participation)	
\$26,807,641.18	\$12,535,773.52	\$2,316,211.51	18.48%	С	15	2,040.00	952.50	1,087.50	0.00	A+	46.69%	53.31%	0.00%	A+	

	DB-724A SCHNEIDER ELECTRIC Electronic Surveillance/Detection System Maintenance Contract													
	Payments Summary				Workforce Hours Summary 45.89%					Ethnicity Participation Summary				
Total Contracts Value	Total Prime P / T / D	Total IBE P / T / D	Total IBE %	Payments Score (Total IBE Payments)	Total Number of Workers	Total Hours Worked	Caucasian Hours	Total Minority Hours	Total Women Hours	Workforce Score (Total Hours Worked)	Caucasian %	Minority %	Women %	Ethnicity Score (Total Participation)
\$11,294,820.75	\$1,436,335.65	\$215,551.42	15.01%	С	57	717.00	479.00	238.00	91.00	A+	66.81%	33.19%	12.69%	A+

	T-508A BRACY - I-78 Maintenance Garage Expansion at I-78 PA Welcome Center / Maintenance Facility													
	Paymer	nts Summary			Workforce Hours Summary 7.39%					Ethnicity Participation Summary				
Total Contracts Value	Total Prime P / T / D	Total IBE P / T / D	Total IBE %	Payments Score (Total IBE Payments)	Total Number of Workers	Total Hours Worked	Caucasian Hours	Total Minority Hours	Total Women Hours	Workforce Score (Total Hours Worked)	Caucasian %	Minority %	Women %	Ethnicity Score (Total Participation)
\$10,049,000.00	\$9,845,176.91	\$1,589,381.54	16.14%	С	244	31,516.58	30,048.08	1,468.50	861.25	D	95.34%	4.66%	2.73%	F

	T-514A WEST SIDE - DIII Toll Bridges Facilities Emergency Standby Generators Improvements													
	Paymer	ts Summary			Workforce Hours Summary 0.00%					Ethnic	Ethnicity Participation Summary			
Total Contracts Value	Total Prime P / T / D	Total IBE P / T / D	Total IBE %	Payments Score (Total IBE Payments)	Total Number of Workers	Total Hours Worked	Caucasian Hours	Total Minority Hours	Total Women Hours	Workforce Score (Total Hours Worked)	Caucasian %	Minority %	Women %	Participation)
\$680,480.00	\$644,686.00	\$197,339.99	30.61%	B+	0	0.00	0.00	0.00	0.00	N/A	0.00%	0.00%	0.00%	N/A

	T-566A INTERCOUNTY PAVING - PORTLAND COLUMBIA TOLL BRIDGE APPROACH ROADWAY IMPROVEMENTS													
	Paymer	nts Summary			Workforce Hours Summary 0.00%					Ethnic	Ethnicity Participation Summary			
Total Contracts Value	Total Prime P / T / D	Total IBE P / T / D	Total IBE %	Payments Score (Total IBE Payments)	Total Number of Workers	Total Hours Worked	Caucasian Hours	Total Minority Hours	Total Women Hours	Workforce Score (Total Hours Worked)	Caucasian %	Minority %	Women %	Participation)
\$6,317,000.00	\$6,193,334.28	\$1,877,906.86	30.32%	B+	0	0.00	0.00	0.00	0.00	N/A	0.00%	0.00%	0.00%	N/A

				T-611A N	AGNUM	(IBE) NH-L	Salt Stora	,						
	Paymer	its Summary				Wor	kforce Hou	rs Summar	y 2.16%		Ethnic	ity Partio	cipation s	Summary
Total Contracts Value	Total Prime P / T / D	Total IBE P / T / D	Total IBE %	Payments Score (Total IBE Payments)	Total Number of Workers	Total Hours Worked	Caucasian Hours	Total Minority Hours	Total Women Hours	Workforce Score (Total Hours Worked)	Caucasian %	Minority %	Women %	Ethnicity Score (Total Participation)
\$1,439,584.00	\$1,348,934.71	\$1,348,934.71	100.00%	A+	65	5,925.50	5,805.50	120.00	8.00	F	97.97%	2.03%	0.14%	F

Page 6 of 12

Meeting of September 30, 2024

Completed Construction Projects - Summary's & Scores (IBE Payments, Workforce Hours & Ethnicity Participation)

Date: From 07/01/2014 To 08/31/2024

IBE Payme	nts Legend
Score Rankings	IBE Commitment Participation
A+	45% & above
Α	35% to 44.9%
B+	30% to 34.9%
В	25% to 29.9%
C+	20% to 24.9%
С	15% to 19.9%
D+	10% to 14.9%
D	5% to 9.9%
F	4.9% & below

Total of all Primes Contract Values \$572,897,131.55

Total Payments to all Primes \$542,058,206.53

Total Payments to all IBEs \$108,408,889.53

IBE Target 25.00%

IBE Actual 20.00%

,	Workforce Utilization Legend									
Score Rankings	Workforce Commitment Participation	Ethnicity & Gender Participation								
A+	30% & above	25% & above								
Α	25% to 29.9%	15% to 24.9%								
B+	20% to 24.9%	over 15%								
В	15% to 19.9%	10% to 14.9%								
C+	10% to 14.9%	over 10%								
С	10% to 14.9%	7.5% to 9.9%								
D+	5% to 9.9%	over 7.5%								
D	5% to 9.9%	5% to 7.4%								
F	4.9% & below	4.9% & below								

				T-641A	MERCO -	Easton / P	hillipsburg	Ramp C St	abilization					
Payments Summary						Wor	kforce Hou	rs Summar	y 0.00%		Ethnicity Participation Summa			
Total Contracts Value	Total Prime P / T / D	Total IBE P / T / D	Total IBE %	Payments Score (Total IBE Payments)	Total Number of Workers	Total Hours Worked	Caucasian Hours	Total Minority Hours	Total Women Hours	Workforce Score (Total Hours Worked)	Caucasian %	Minority %	Women %	Participation)
\$1,130,000.00	\$998,300.00	\$998,300.00	100.00%	A+	0	0.00	0.00	0.00	0.00	N/A	0.00%	0.00%	0.00%	N/A

			T-64	4A J.D. ECK	MAN - Ea	ston Philli	psburg TB	Facility Ad	ministratio	on Bldg.				
	Payments Summary				Workforce Hours Summary 28.50%					Ethnicity Participation Summary				
Total Contracts Value	Total Prime P / T / D	Total IBE P / T / D	Total IBE %	Payments Score (Total IBE Payments)	Total Number of Workers	Total Hours Worked	Caucasian Hours	Total Minority Hours	Total Women Hours	Workforce Score (Total Hours Worked)	Caucasian %	Minority %	Women %	Ethnicity Score (Total Participation)
\$11,117,003.61	\$11,038,703.72	\$3,066,725.97	27.78%	В	320	47,800.75	35,278.00	12,522.75	1,098.75	Α	73.80%	26.20%	2.30%	A+

				T-645	A MJF Bu	ilding & Fa	acilities Ene	ergy Conse	rvation						
	Payments Summary					Workforce Hours Summary 23.54%						Ethnicity Participation Summary			
Total Contracts Value	Total Prime P / T / D	Total IBE P / T / D	Total IBE %	Payments Score (Total IBE Payments)	Total Number of Workers	Total Hours Worked	Caucasian Hours	Total Minority Hours	Total Women Hours	Workforce Score (Total Hours Worked)	Caucasian %	Minority %	Women %	Ethnicity Score (Total Participation)	
\$5,376,806.87	\$5,376,806.87	\$5,376,806.87	100.00%	A+	46	9,735.28	7,509.23	2,226.05	65.75	B+	77.13%	22.87%	0.68%	A	

		T-645B SCH	HNEIDEF	RELECTRIC	Building & Facilities Energy Conservation Measures - Mechanical/Controls									
	Paymer	its Summary			Workforce Hours Summary 0.00%						Ethnicity Participation Summary			
Total Contracts Value	Total Prime P / T / D	Total IBE P / T / D	Total IBE %	Payments Score (Total IBE Payments)	Total Number of Workers	Total Hours Worked	Caucasian Hours	Total Minority Hours	Total Women Hours	Workforce Score (Total Hours Worked)	Caucasian %	Minority %	Women %	Ethnicity Score (Total Participation)
\$1,247,159.50	\$1,247,159.50	\$129,525.50	10.39%	D+	7	1,625.50	1,625.50	0.00	0.00	F	100.00%	0.00%	0.00%	F

			T-	661A TRC -	SFB Rep	lacement P	surface Bo							
	Payments Summary					Workforce Hours Summary 0.00%					Ethnicity Participation Summary			
Total Contracts Value	Total Prime P / T / D	Total IBE P / T / D	Total IBE %	Payments Score (Total IBE Payments)	Total Number of Workers	Total Hours Worked	Caucasian Hours	Total Minority Hours	Total Women Hours	Workforce Score (Total Hours Worked)	Caucasian %	Minority %	Women %	Participation)
\$1,559,275.00	\$1,438,941.98	\$234,466.30	16.29%	С	0	0.00	0.00	0.00	0.00	N/A	0.00%	0.00%	0.00%	N/A

			T-6	66A PKF - S	SFB Repla	acement P	roject Cons	truction fo	r PA Noise	Walls				
	Payments Summary				Workforce Hours Summary 14.94%					Ethnicity Participation Summary				
Total Contracts Value	Total Prime P / T / D	Total IBE P / T / D	Total IBE %	Payments Score (Total IBE Payments)	Total Number of Workers	Total Hours Worked	Caucasian Hours	Total Minority Hours	Total Women Hours	Workforce Score (Total Hours Worked)	Caucasian %	Minority %	Women %	Ethnicity Score (Total Participation)
\$11,394,750.00	\$11,219,737.01	\$3,338,786.23	29.76%	В	42	5,738.00	5,122.00	616.00	241.50	С	89.26%	10.74%	4.21%	В

			T	-667A AP C	ONSTRUC	DNSTRUCTION - SFB Replacement Project Tree Clearing								
	Paymer	ts Summary				Wor	kforce Hou	rs Summar	y 0.00%		Ethnic	ity Partic	ipation	Summary
Total Contracts Value	Total Prime P / T / D	Total IBE P / T / D	Total IBE %	Payments Score (Total IBE Payments)	Total Number of Workers	Total Hours Worked	Caucasian Hours	Total Minority Hours	Total Women Hours	Workforce Score (Total Hours Worked)	Caucasian %	Minority %	Women %	Participation)
\$1,814,999.39	\$1,721,688.26	\$454,825.01	26.42%	В	0	0.00	0.00	0.00	0.00	N/A	0.00%	0.00%	0.00%	N/A

Powered by Elation Systems

Meeting of September 30, 2024

Completed Construction Projects - Summary's & Scores (IBE Payments, Workforce Hours & Ethnicity Participation)

Date: From 07/01/2014 To 08/31/2024

IBE Payme	ents Legend
Score Rankings	IBE Commitment Participation
A+	45% & above
Α	35% to 44.9%
B+	30% to 34.9%
В	25% to 29.9%
C+	20% to 24.9%
С	15% to 19.9%
D+	10% to 14.9%
D	5% to 9.9%
F	4.9% & below

Total of all Primes Contract Values \$572,897,131.55

Total Payments to all Primes \$542,058,206.53

Total Payments to all IBEs \$108,408,889.53

IBE Target 25.00%

IBE Actual 20.00%

Workforce Utilization Legend										
Score Rankings	Workforce Commitment Participation	Ethnicity & Gender Participation								
A+	30% & above	25% & above								
Α	25% to 29.9%	15% to 24.9%								
B+	20% to 24.9%	over 15%								
В	15% to 19.9%	10% to 14.9%								
C+	10% to 14.9%	over 10%								
С	10% to 14.9%	7.5% to 9.9%								
D+	5% to 9.9%	over 7.5%								
D	5% to 9.9%	5% to 7.4%								
F	4.9% & below	4.9% & below								

				T-668A T	RUMBUL	L 2 New Jo	ersey - SFB	Replacem	ent Projec	t				
	Paymen	ts Summary				Work	kforce Hour	s Summary	21.57%		Ethnic	ity Partic	ipation	Summary
Total Contracts Value	Total Prime P / T / D	Total IBE P / T / D	Total IBE %	Payments Score (Total IBE Payments)	Total Number of Workers	Total Hours Worked	Caucasian Hours	Total Minority Hours	Total Women Hours	Workforce Score (Total Hours Worked)	Caucasian %	Minority %	0/2	Ethnicity Score (Total Participation)
\$-	\$-	\$-	0.00%	N/A	1729	666,190.74	539,479.44	126,711.30	16,978.00	B+	80.98%	19.02%	2.55%	A

	T-668A TRUMBULL 1 Pennsylvania SFB Bridge Replacement Project													
	Paymer	nts Summary				Work	force Hour	s Summary	/ 18.76%		Ethnic	ity Partic	ipation	Summary
Total Contracts Value	Total Prime P / T / D	Total IBE P / T / D	Total IBE %	Payments Score (Total IBE Payments)	Total Number of Workers	Total Hours Worked	Caucasian Hours	Total Minority Hours	Total Women Hours	Workforce Score (Total Hours Worked)	Caucasian %	Minority %	Women %	Ethnicity Score (Total Participation)
\$436,216,954.02	\$437,608,416.90	\$76,711,826.97	17.53%	С	1953	841,284.08	709,655.76	131,628.32	26,191.25	В	84.35%	15.65%	3.11%	A

	T-705A SPARWICK - I-78 Toll Plaza Bumper Block Replacement													
	Paymer	ts Summary				Wor	kforce Hou	rs Summar	y 0.00%		Ethnic	ity Partic	ipation	Summary
Total Contracts Value	Total Prime P / T / D	Total IBE P / T / D	Total IBE %	Payments Score (Total IBE Payments)	Total Number of Workers	Total Hours Worked	Caucasian Hours	Total Minority Hours	Total Women Hours	Workforce Score (Total Hours Worked)	Caucasian %	Minority %	Women %	Participation)
\$160,006.00	\$160,006.00	\$160,006.00	100.00%	A+	0	0.00	0.00	0.00	0.00	N/A	0.00%	0.00%	0.00%	N/A

		T-707A	Bracy (Commission	Administ	ration Buil	ding at SFE	& Adaptiv	e Reuse o	f the 1799 Bu	ilding			
	Paymer	nts Summary				Worl	kforce Hour	s Summary	y 12.32%		Ethnic	ity Partic	ipation	Summary
Total Contracts Value	Total Prime P / T / D	Total IBE P / T / D	Total IBE %	Payments Score (Total IBE Payments)	Total Number of Workers	Total Hours Worked	Caucasian Hours	Total Minority Hours	Total Women Hours	Workforce Score (Total Hours Worked)	Caucasian %	Minority %	Women %	Ethnicity Score (Total Participation)
\$21,468,985.71	\$21,468,985.71	\$4,382,167.83	20.41%	C+	435	80,061.86	70,408.20	9,653.66	209.00	С	87.94%	12.06%	0.26%	В

	T-70	8A Allied Pair	nting Ne	w Hope-Lam	bertville 1	ГоII Bridge	Floor Syste	em Rehabi	litation -Fa	acility Admini	stration Bu	ilding		
	Paymer	ts Summary				Work	rforce Hour	s Summar	y 64.86%		Ethnic	ity Partic	ipation	Summary
Total Contracts Value	Total Prime P / T / D	Total IBE P / T / D	Total IBE %	Payments Score (Total IBE Payments)	Total Number of Workers	Total Hours Worked	Caucasian Hours	Total Minority Hours	Total Women Hours	Workforce Score (Total Hours Worked)	Caucasian %	Minority %	Women %	Ethnicity Score (Total Participation)
\$1,694,000.00	\$1,546,100.00	\$170,944.28	11.06%	D+	26	5,244.00	1,842.50	3,401.50	0.00	A+	35.14%	64.86%	0.00%	A+

			T-7	711AR BRA	CY - East	on Phillips	burg Toll B	ridge Salt S	Storage Bu	ıilding				
	Paymen	ts Summary				Worl	kforce Hour	s Summary	y 15.61%		Ethnic	ity Partic	ipation	Summary
Total Contracts Value	Total Prime P / T / D	Total IBE P / T / D	Total IBE %	Payments Score (Total IBE Payments)	Total Number of Workers	Total Hours Worked	Caucasian Hours	Total Minority Hours	Total Women Hours	Workforce Score (Total Hours Worked)	Caucasian %	Minority %	Women %	Ethnicity Score (Total Participation)
\$1,711,600.00	\$1,666,931.06	\$18,727.94	1.12%	F	77	5,669.75	4,784.50	885.25	0.00	В	84.39%	15.61%	0.00%	Α

				T-717A BRA	CY Milfor	rd-Montagi	ue Toll Brid	ge Salt Sto	rage Build	ling				
	Paymen	its Summary				Wor	kforce Hou	rs Summar	y 7.70%		Ethnic	ity Partic	ipation s	Summary
Total Contracts Value	Total Prime P / T / D	Total IBE P / T / D	Total IBE %	Payments Score (Total IBE Payments)	Total Number of Workers	Total Hours Worked	Caucasian Hours	Total Minority Hours	Total Women Hours	Workforce Score (Total Hours Worked)	Caucasian %	Minority %	Women %	Ethnicity Score (Total Participation)
\$1,244,000.00	\$1,232,810.45	\$70,588.96	5.73%	D	43	3,227.00	2,978.50	248.50	0.00	D	92.30%	7.70%	0.00%	С

Page 8 of 12

Meeting of September 30, 2024

Completed Construction Projects - Summary's & Scores (IBE Payments, Workforce Hours & Ethnicity Participation)

Date: From 07/01/2014 To 08/31/2024

IBE Payme	ents Legend
Score Rankings	IBE Commitment Participation
A+	45% & above
Α	35% to 44.9%
B+	30% to 34.9%
В	25% to 29.9%
C+	20% to 24.9%
С	15% to 19.9%
D+	10% to 14.9%
D	5% to 9.9%
F	4.9% & below

Total of all Primes Contract Values \$572,897,131.55

Total Payments to all Primes \$542,058,206.53

Total Payments to all IBEs \$108,408,889.53

IBE Target 25.00%

IBE Actual 20.00%

,	Workforce Utilizatio	n Legend
Score Rankings	Workforce Commitment Participation	Ethnicity & Gender Participation
A+	30% & above	25% & above
Α	25% to 29.9%	15% to 24.9%
B+	20% to 24.9%	over 15%
В	15% to 19.9%	10% to 14.9%
C+	10% to 14.9%	over 10%
С	10% to 14.9%	7.5% to 9.9%
D+	5% to 9.9%	over 7.5%
D	5% to 9.9%	5% to 7.4%
F	4.9% & below	4.9% & below

	T-71	9A ROAD-CO	N Delaw	are Water G	ap Toll Bı	ridge Facil	ity Westboເ	ınd Toll Pla	ıza Roadw	ay and NJ Ap	proach Re	pairs.		
	Paymen	ts Summary				Worl	kforce Hour	s Summary	y 23.68%		Ethnic	ity Partic	ipation	Summary
Total Contracts Value	Total Prime P / T / D	Total IBE P / T / D	Total IBE %	Payments Score (Total IBE Payments)	Total Number of Workers	Total Hours Worked	Caucasian Hours	Total Minority Hours	Total Women Hours	Workforce Score (Total Hours Worked)	Caucasian %	Minority %	Women %	Ethnicity Score (Total Participation)
\$3,773,197.85	\$3,554,825.27	\$610,051.82	17.16%	С	123	9,822.57	7,915.77	1,906.80	419.50	B+	80.59%	19.41%	4.27%	A

	T-730A BRACY Southern Operations & Maintenance Facilities Improvements Trenton Morrisville Salt Operations													
	Paymen	ts Summary				Wor	kforce Hou	rs Summar	y 6.85%		Ethnic	ity Partic	ipation	Summary
Total Contracts Value	Total Prime P / T / D	Total IBE P / T / D	Total IBE %	Payments Score (Total IBE Payments)	Total Number of Workers	Total Hours Worked	Caucasian Hours	Total Minority Hours	Total Women Hours	Workforce Score (Total Hours Worked)	Caucasian %	Minority %	Women %	Ethnicity Score (Total Participation)
\$3,275,000.00	\$3,234,621.97	\$450,025.89	13.91%	D+	57	5,831.08	5,471.58	359.50	40.00	D	93.83%	6.17%	0.69%	D

		TS-6	39B MC	OUNT CONST	RUCTION	N - Lower 1	renton TSE	3 Approach	n Roadway	s Improveme	nts			
	Paymer	nts Summary				Wor	kforce Hou	rs Summar	y 0.00%		Ethnic	ity Partic	ipation	Summary
Total Contracts Value	Total Prime P / T / D	Total IBE P / T / D	Total IBE %	Payments Score (Total IBE Payments)	Total Number of Workers	Total Hours Worked	Caucasian Hours	Total Minority Hours	Total Women Hours	Workforce Score (Total Hours Worked)	Caucasian %	Minority %	0/_	Participation)
\$2,731,688.30	\$2,090,794.00	\$2,090,794.00	100.00%	A+	0	0.00	0.00	0.00	0.00	N/A	0.00%	0.00%	0.00%	N/A

TS-650A ROAD-CON - RIVERTON BELVIDERE TSB														
	Payments Summary				Workforce Hours Summary 0.00%						Ethnicity Participation Summary			
Total Contracts Value	Total Prime P / T / D	Total IBE P/T/D	Total IBE %	Payments Score (Total IBE Payments)	Total Number of Workers	Total Hours Worked	Caucasian Hours	Total Minority Hours	Total Women Hours	Workforce Score (Total Hours Worked)	Caucasian %	Minority %	Women %	Participation)
\$708,707.00	\$652,738.50	\$28,347.48	4.34%	F	0	0.00	0.00	0.00	0.00	N/A	0.00%	0.00%	0.00%	N/A

				TS-677A	SPARW	ICK - SF T	SB Interim I	Deck Repa	irs on I-95					
	Paymen	its Summary				Workforce Hours Summary 13.62%					Ethnicity Participation Summary			
Total Contracts Value	Total Prime P / T / D	Total IBE P / T / D	Total IBE %	Payments Score (Total IBE Payments)	Total Number of Workers	Total Hours Worked	Caucasian Hours	Total Minority Hours	Total Women Hours	Workforce Score (Total Hours Worked)	Caucasian %	Minority %	Women %	Participation)
\$999,656.00	\$999,656.00	\$999,656.00	100.00%	A+	8	580.00	501.00	79.00	0.00	С	86.38%	13.62%	0.00%	В

		TS-687A (CARR &	DUFF - Low	er Trentoi	ո Toll Supլ	oorted Bridg	ge Replace	ment of Si	gn Lighting E	lements			
	Paymen	ts Summary				Wor	kforce Hou	rs Summar	y 1.50%		Ethnicity Participation Summary			
Total Contracts Value	Total Prime P / T / D	Total IBE P / T / D	Total IBE %	Payments Score (Total IBE Payments)	Total Number of Workers	Total Hours Worked	Caucasian Hours	Total Minority Hours	Total Women Hours	Workforce Score (Total Hours Worked)	Caucasian %	Minority %	Women %	Ethnicity Score (Total Participation)
\$647,000.00	\$647,000.00	\$163,632.58	25.29%	В	14	2,734.00	2,693.00	41.00	0.00	F	98.50%	1.50%	0.00%	F

		TS-699A (CARR & I	DUFF LOWE	R TRENT	ON TSB A	PPROACH 1	TRAFFIC S	IGNAL EQ	UIPMENT UP	GRADES			
	Payments Summary				Workforce Hours Summary 28.52%					Ethnicity Participation Summary				
Total Contracts Value	Total Prime P / T / D	Total IBE P / T / D	Total IBE %	Payments Score (Total IBE Payments)	Total Number of Workers	Total Hours Worked	Caucasian Hours	Total Minority Hours	Total Women Hours	Workforce Score (Total Hours Worked)	Caucasian %	Minority %	Women %	Ethnicity Score (Total Participation)
\$161,150.37	\$161,150.32	\$61,169.00	37.96%	А	11	433.00	309.50	123.50	0.00	Α	71.48%	28.52%	0.00%	A+

Meeting of September 30, 2024

Completed Construction Projects - Summary's & Scores (IBE Payments, Workforce Hours & Ethnicity Participation)

Date: From 07/01/2014 To 08/31/2024

IBE Payme	nts Legend
Score Rankings	IBE Commitment Participation
A+	45% & above
Α	35% to 44.9%
B+	30% to 34.9%
В	25% to 29.9%
C+	20% to 24.9%
С	15% to 19.9%
D+	10% to 14.9%
D	5% to 9.9%
F	4.9% & below

Total of all Primes Contract Values \$572,897,131.55

Total Payments to all Primes \$542,058,206.53

Total Payments to all IBEs \$108,408,889.53

IBE Target 25.00%

IBE Actual 20.00%

,	Workforce Utilization Legend								
Score Rankings	Workforce Commitment Participation	Ethnicity & Gender Participation							
A+	30% & above	25% & above							
Α	25% to 29.9%	15% to 24.9%							
B+	20% to 24.9%	over 15%							
В	15% to 19.9%	10% to 14.9%							
C+	10% to 14.9%	over 10%							
С	10% to 14.9%	7.5% to 9.9%							
D+	5% to 9.9%	over 7.5%							
D	5% to 9.9%	5% to 7.4%							
F	4.9% & below	4.9% & below							

		T	TS-723A	J FLETCHE	R CREAN	IER On Ca	II Beam Gui	de Rail & A	Attenuator	Replacement	t			
	Paymen	ts Summary			Workforce Hours Summary 38.70%						Ethnicity Participation Summary			
Total Contracts Value	Total Prime P / T / D	Total IBE P / T / D	Total IBE %	Payments Score (Total IBE Payments)	Total Number of Workers	Total Hours Worked	Caucasian Hours	Total Minority Hours	Total Women Hours	Workforce Score (Total Hours Worked)	Caucasian %	Minority %	Women %	Ethnicity Score (Total Participation)
\$1,376,666.00	\$756,232.60	\$113,829.53	15.05%	С	55	2,315.50	1,419.50	896.00	0.00	A+	61.30%	38.70%	0.00%	A+

		TTS-736	SA RCC I	BUILDERS &	DEVELO	PERS - (IB	E) JOC for	Building a	nd Facility	Work North F	Region			
	Paymen	ts Summary				Work	force Hour	s Summary	y 48.50%		Ethnicity Participation Summary			
Total Contracts Value	Total Prime P / T / D	Total IBE P / T / D	Total IBE %	Payments Score (Total IBE Payments)	Total Number of Workers	Total Hours Worked	Caucasian Hours	Total Minority Hours	Total Women Hours	Workforce Score (Total Hours Worked)	Caucasian %	Minority %	Women %	Ethnicity Score (Total Participation)
\$3,000,000.00	\$68,665.26	\$68,665.26	100.00%	A+	2	334.00	172.00	162.00	0.00	A+	51.50%	48.50%	0.00%	A+

	TTS-737A RCC BUILDERS & DEVELOPERS - Job Order Contracting for Building & Facility Work SOUTH REGION													
	Paymer	nts Summary			Workforce Hours Summary 19.88%				Ethnicity Participation Summary					
Total Contracts Value	Total Prime P / T / D	Total IBE P / T / D	Total IBE %	Payments Score (Total IBE Payments)	Total Number of Workers	Total Hours Worked	Caucasian Hours	Total Minority Hours	Total Women Hours	Workforce Score (Total Hours Worked)	Caucasian %	Minority %	Women %	Ethnicity Score (Total Participation)
\$3,500,000.00	\$1,163,694.08	\$1,163,694.08	100.00%	A+	35	1,002.26	807.50	194.76	4.50	В	80.57%	19.43%	0.45%	Α

Page 10 of 12

Meeting of September 30, 2024

Completed Professional Services Projects Payments Detail Report

Date: From 07/01/2014 To 08/31/2024

IBE Pay	ments Legend
Score Rankings	IBE Commitment Participation
A+	45% & above
Α	35% to 44.9%
B+	30% to 34.9%
В	25% to 29.9%
C+	20% to 24.9%
С	15% to 19.9%
D+	10% to 14.9%
D	5% to 9.9%
F	4.9% & below

	:	Summary	Contract Value	Prime P / T / D	IBE P / T / D	IBE Actual	Score
Profession	al and C	Construction Projects Totals	\$636,230,135.62	\$598,347,496.19	\$125,196,926.74	20.92%	C+
Profes	sional S	Services Projects Totals	\$63,333,004.07	\$56,289,289.66	\$16,788,037.21	29.82%	В
Prime Consultants	IBE Firm	Project Title	Contract Value	Prime P / T / D	IBE P / T / D	IBE Actual	Score
Burns Engineering, Inc.		C-508A BURNS - I-78 Maintenance Garage Expansion	\$717,042.74	\$717,042.74	\$305,795.94	42.65%	Α
Gannett Fleming Inc Camp Hill, PA		C-644A GANNETT - I-78 Bridges & Approach Slab Rehabilitation	\$651,157.49	\$600,565.63	\$42,925.47	7.15%	D
Ammann & Whitney		C-650A AMMANN - Riverton / Belvidere TSB Critical Member Strengthening - Design	\$517,538.84	\$451,072.33	\$36,347.80	8.06%	D
Joseph Jingoli & Son, Inc.		C-657A JINGOLI - TOA / Building Construction Management Services - PA Assignment Level 3 Toll Bridge Facilities Energy Contract	\$300,000.00	\$297,447.96	\$13,380.00	4.50%	F
McCormick Taylor, Inc.		C-662A McCORMICK - SFB Replacement Public Involvement Services	\$1,800,016.87	\$1,566,323.71	\$382,985.84	24.45%	C+
Pennoni Associates Inc		C-663A PENNONI - SFB Replacement Project Traffic Engineering Services Pre-construction Traffic Study	\$248,468.49	\$237,424.67	\$118,547.24	49.93%	A+
Cherry, Weber & Associates, P.C.		C-684A-1/2 Van Cleef Engineering Associates, LLC - formally - CHERRY WEBER ENGGeneral Engineering Services 2015-2018 Annual Inspections for contract C-684A-1	\$1,222,340.65	\$1,222,340.65	\$292,358.15	23.92%	C+
Johnson, Mirmiran and Thompson, Inc.		C-696A JMT - TOA / Engineering Services - PA Assignment	\$500,000.00	\$436,347.22	\$92,842.42	21.28%	C+
Rummel, Klepper and Kahl, LLP		C-701A RK&K - TOA / Engineering Services for Electronic Toll Collection Systems	\$500,000.00	\$461,812.98	\$91,464.15	19.81%	С
IH Engineers, P.C. (IBE Prime)	MBE	C-702B IH ENGS (IBE)- STRUCTURAL / CIVIL TASK ORDER AGREEMENT - NJ ASSIGNMENT	\$1,000,000.00	\$863,109.07	\$863,109.07	100.00%	A+
Urban Engineers, Inc.		C-703A URBAN - TOA / Construction Management Services for PA Assignment	\$500,000.00	\$445,990.62	\$89,676.75	20.11%	C+
Greenman-Pedersen, Inc.		C-704A GPI / New Hope-Lambertville Toll Bridge Salt Storage Building - CM/CI Services	\$610,145.27	\$610,145.27	\$26,570.72	4.35%	F
USA Architects (IBE Prime)	SBE	C-707A USA - Commission Administration Building at Scudder Falls	\$1,376,451.71	\$1,376,354.11	\$1,376,354.11	100.00%	A+
Pennoni Associates Inc		C-715A PENNONI ASSOCIATES INC -Structural/Civil Task Order Agreement - PA Assignment	\$1,000,000.00	\$826,516.45	\$198,308.65	23.99%	C+
KS Engineers, P.C. (IBE Prime)	MBE	C-733A KS ENGINEERS, P.C CONSTRUCTION MANAGEMENT SERVICES TASK ORDER AGREEMENT FOR PROFESSIONAL ENGINEERING SERVICES	\$500,000.00	\$459,522.55	\$459,522.55	100.00%	A+
Pickering, Corts & Summerson, Inc. (IBE Prime)	SBE	C-757A - PICKERING, CORTS & SUMMERSON SBE - PROFESSIONAL ENGINEERING SERVICES FOR THE GENENRAL ENGINEERING SERVICES 2021-2021 ANNUAL INSPECTION	\$1,280,000.00	\$531,101.62	\$531,101.62	100.00%	A+
Jacobs Engineering Group Inc.		CI-566A JACOBS - Portland / Columbia Toll Bridge Approach Roadways Improvements	\$532,349.00	\$476,991.53	\$144,473.11	30.29%	B+
Jacobs Engineering Group Inc.		CI-665A JACOBS - SFB Replacement Project Engineering Services for PA Noise Walls Construction	\$626,965.76	\$626,933.76	\$44,766.05	7.14%	D
TRC Engineers		CI-671A TRC - SFB Replacement Project Engineering Services for PA Approach Improvements	\$6,515,220.03	\$4,191,312.55	\$1,401,556.53	33.44%	B+
WSP/PARSONS BRINCKERHOFF,INC		CI-672A PARSONS (WSP) - SFB Replacement Project Engineering Services for Main River Bridge Replacement	\$7,776,718.32	\$5,398,968.46	\$1,398,298.09	25.90%	В
Gannett Fleming Inc Camp Hill, PA		CI-673A GANNETT - SFB Replacement Project Engineering Services for NJ Approach Construction	\$6,568,103.32	\$6,084,459.84	\$1,932,944.20	31.77%	B+
STV Inc Trenton, NJ		CM-508A STV - I-78 Maintenance Garage Expansion Engineering Services for Construction Management	\$586,402.81	\$582,335.21	\$44,851.79	7.70%	D
Greenman-Pedersen, Inc.		CM-644A GPI - I-78 Bridges and Approach Slabs Rehabilitation Construction Management / Inspection Services	\$1,545,442.08	\$1,429,603.53	\$266,934.72	18.67%	С

^{*}Met or Exceeded the Target

^{*}Did Not Meet the Target

^{*}P/T/D = Paid To Date

Meeting of September 30, 2024

Completed Professional Services Projects Payments Detail Report

Date: From 07/01/2014 To 08/31/2024

IBE Payments Legend						
Score Rankings	IBE Commitment Participation					
A+	45% & above					
Α	35% to 44.9%					
B+	30% to 34.9%					
В	25% to 29.9%					
C+	20% to 24.9%					
С	15% to 19.9%					
D+	10% to 14.9%					
D	5% to 9.9%					
F	4.9% & below					

Prime Consultants	IBE Firm	Project Title	Contract Value	Prime P / T / D	IBE P / T / D	IBE Actual	Score
Greenman-Pedersen, Inc.		CM-664A GPI - SFB Replacement Project PA Noise Walls Construction Management Services	\$912,693.42	\$849,622.00	\$137,484.89	16.18%	С
Hill International, Inc Philadelphia, PA		CM-669A HILL - SFB Replacement Project Construction Management Services	\$25,015,066.98	\$25,015,064.91	\$6,459,687.39	25.82%	В
Joseph Jingoli & Son, Inc.		CM-707A JINGOLI - Commission Administration Building at Scudder Falls - Construction Management Services	\$530,880.29	\$530,880.29	\$35,749.96	6.73%	D

*Met or Exceeded the Target

*Did Not Meet the Target

*P/T/D = Paid To Date

MINORITY, WOMEN AND SMALL BUSINESS ENTERPRISE PROGRAM

The Delaware River Joint Toll Bridge Commission implemented a one-year Minority Business Enterprise (MBE) pilot program, with a 7% participation goal, and the Women Business Enterprise (WBE) pilot program with a 3% goal. These goals applied to consultants and contractors' participating in the Commission's Capital Program and were effective on September 1, 2008.

At its December 2008 Commission Meeting, the Commission revised the pilot program to specify a 25% Small Business Enterprise (SBE) goal to New Jersey assigned consultant contracts in lieu of the previously specified 7% MBE and 3% WBE goals.

At its December 2010 Commission Meeting, due to the success of the Commission's MWSBE Pilot Program, the Delaware River Joint Toll Bridge Commission adopted a resolution for permanent status of the Minority Business Enterprise (MBE) program, with a 7% participation goal, and the Women Business Enterprise (WBE) program with a 3% goal, and the Small Business Enterprise (SBE) program with a 25% goal. These goals apply to consultants and contractors' participating in the Commission's Capital Program.

The Contract Compliance Department continues to monitor, update and analyze the payments for the MWSBE diversity program.

a)	PA Assigned Professional Services Contracts:	7% MBE and 3% WBE
<i>b)</i>	No State Assigned Professional Services Contracts:	7% MBE and 3% WBE
c)	Capital Plan Construction Contracts:	7% MBE and 3% WBE
4 \		2 #0 / GDE

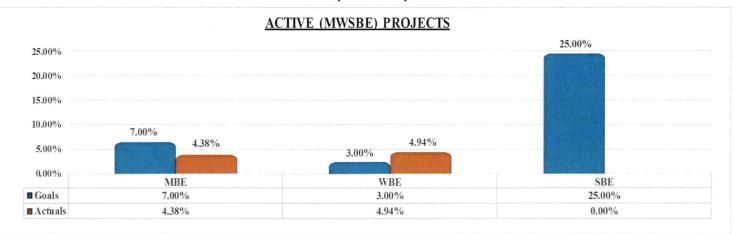
d) NJ Assigned Professional Services Contracts: 25% SBE

Numerous diversified businesses have benefited and continue to benefit from the Commission's previous M/W/SBE Program. The number of Contracts awarded during the MWSBE Program are as follows:

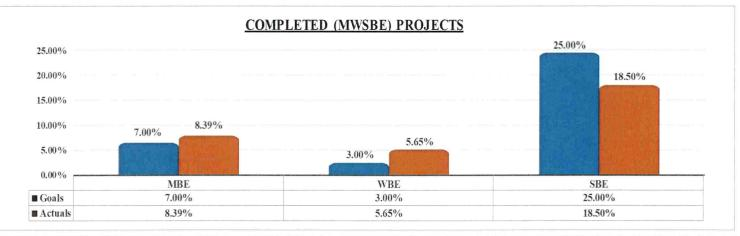
	Active Projects:	1
	Completed Projects:	76
>	Total Capital Program Projects:	77
	Total Number of Contractors:	180

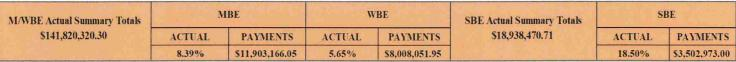
As of July 1, 2014 projects fall into the status now commonly referred to as IBE (Identified Business Enterprise) with a projected target to be or to exceed 25% of the total project award amount.

ACTIVE and COMPLETED (MWSBE) PROJECTS PAYMENTS



M/WBE Actual Summary Totals \$2,807,501.91		MBE		WBE		SBE Actual Summary Totals		SBE		
		ACTUAL	PAYMENTS	ACTUAL	PAYMENTS	\$0.	00	ACTUAL	PAYMENTS	
		4.38% \$1,319,428.97		4.94% \$1,488,072.94		30.	00	0.00%	\$0.00	
PROJECT NO.	CONTRACTOR / CONSULTANT	PROJECT VALUE	TOTAL PAYMENTS TO DATE	MBE GOAL 7%	MBE PAYMENTS	WBE GOAL 3%	WBE PAYMENTS	SBE GOAL 25%	SBE PAYMENTS	
C-502A	AECOM Transp.	\$ 30,397,000.00	\$ 30,135,435.99	4.38%	\$ 1,319,428.97	4.94%	\$ 1,488,072.94		\$ -	





The details relative to the Completed Projects data above are available on the following pages.

Minority, Women and Small Business Enterprise Payment Reporting Completed Contracts

*Categories highlighted below indicates the Prime has either met or exceeded the target.

PROJECT NO.	CONTRACTOR / CONSULTANT	CONTRACT VALUE	MBE GOAL 7.0 %	MBE PAYMENTS	WBE GOAL 3.0	WBE PAYMENTS	SBE GOAL 25.0 %	SBE PAYMENTS
DB-427B	A.P. Construction	\$ 4,356,866.00	10.00%	\$ 435,686.60	7.30%	\$ 318,051.22		
T/TS-573A	A.P. Construction	\$ 7,823,588.00	7.69%	\$ 601,633.92	4.92%	\$ 384,920.53		
T-440BR	A.P. Construction	\$ 4,608,295.33	11.70%	\$ 539,170.55	7.33%	\$ 337,788.05		
TTS-476A-2	A.P. Construction	\$ 3,511,153.06	7.20%	\$ 252,803.02	5.50%	\$ 193,113.42		
T-472A	Allied Painting	\$ 15,595,983.76	9.70%	\$ 1,512,810.42	15.00%	\$ 2,339,397.56		
C-443A	Ammann & Whitney	\$ 770,909.81	10.00%	\$ 77,090.98	14.00%	\$ 107,927.37		
C-445A	Ammann & Whitney	\$ 920,304.08	7.20%	\$ 66,261.89	3.20%	\$ 29,449.73		
C-629B	Michael Baker	\$ 500,000.00					2.79%	\$ 13,937.96
T-474A	Bracy Contracting	\$ 2,660,000.00	6.05%	\$ 160,930.00	2.87%	\$ 76,342.00		
C-474A	Brinjac	\$ 287,603.87	8.00%	\$ 23,008.31	9.00%	\$ 25,884.35		
C-627A	Buchart Horn	\$ 132,374.35						
C-598A	Burns Group	\$ 408,272.00					8.00%	\$ 32,661.70
C-454A	Carroll Engineers	\$ 500,000.00	18.10%	\$ 90,500.00	5.90%	\$ 29,500.00		
C-543A	Cherry Weber	\$ 612,233.00					28.30%	\$ 173,261.94
C-639A	Cherry Weber	\$ 401,455.40	18.10%	\$ 72,663.43	5.90%	\$ 23,685.87		
T-498A	Cornell & Co.	\$ 1,999,015.22	9.30%	\$ 185,908.42	6.30%	\$ 125,937.96		
T-554A	Dayspring Electric	\$ 232,117.66			A=18-101-1-10			
C-628A	Dewberry	\$ 474,625.86	9.69%	\$ 46,014.78	13.27%	\$ 62,999.77	9.12%	\$ 43,294.1
C-454B	French & Parello	\$ 500,000.00					17.00%	\$ 85,000.0
C-627B	French & Parello	\$ 276,851.59					5.70%	\$ 28,487.2
C-453A	Gannett Fleming	\$ 1,000,000.00	5.33%	\$ 53,300.00	0.87%	\$ 8,700.00		s -
C-598B	Gannett Fleming	\$ 367,353.90	,				8.95%	\$ 32,878.1
C-566A	Greenman Pedersen	\$ 350,675.02	9.54%	\$ 33,464.64	0.83%	\$ 2,924.37		\$ -
C-599B	Greenman Pedersen	\$ 1,000,000.00					4.00%	\$ 40,000.0
CM-437A	Greenman Pedersen	\$ 2,559,020.59					19.50%	\$ 499,009.03
CM-440B	Greenman Pedersen	\$ 753,336.71					17.64%	\$ 132,888.60
T-441A	H & G Contractors	\$ 1,586,698.00	6.60%	\$ 104,722.07	1.57%	\$ 24,911.16		
C-530A	Hill International	\$ 400,000.00	2.50%	\$ 10,000.00				
CM-427B	Hill International	\$ 629,749.00					13.60%	\$ 85,645.8
CM-447B	Hill International	\$ 973,401.52	4.10%	\$ 39,909.46	2.10%	\$ 20,441.43		
CM-442A	Hill International	\$ 319,826.73					25.14%	\$ 80,404.4
CM-573A	Hill International	\$ 1,038,384.48	6.20%	\$ 64,379.84	5.80%	\$ 60,226.30		
C-629A	Hill International	\$ 147,560.34					13.66%	\$ 40,993.7
T-506A	HRI	\$ 13,727,411.69	7.17%	\$ 984,255.42	2.91%	\$ 399,467.68		
TS-505A	IEW	\$ 661,352.00	55.00%	\$ 363,743.60	8.93%	\$ 59,058.73		
DB-563A	J. Fletcher Creamer	\$ 1,283,717.00	15.00%	\$ 192,557.55	4.00%	\$ 51,348.68		
TTS-634AR	J. Fletcher Creamer	\$ 896,808.00	8.35%	\$ 74,885.53	0.42%	\$ 3,755.75		
T-437A	J.D. Eckman	\$ 24,412,321.90	7.48%	\$ 1,826,041.68	3.04%	\$ 742,134.59		

Minority, Women and Small Business Enterprise Payment Reporting Completed Contracts

*Categories highlighted below indicates the Prime has either met or exceeded the target.

PROJECT NO.	CONTRACTOR / CONSULTANT	CONTRACT VALUE	MBE GOAL 7.0 %	MBE PAYMENTS	WBE GOAL 3.0	WBE PAYMENTS	SBE GOAL 25.0 %	SBE P.	AYMENTS
C-549AR	Jacobs Engineering	\$ 445,549.98	8.02%	\$ 35,745.16	3,11%	\$ 13,866.11			
TS-442A	James A. Anderson	\$ 2,149,268.62	6.30%	\$ 135,403.92	1.30%	\$ 27,940.49			
TS-443A	James A. Anderson	\$ 2,461,975.00			6.10%	\$ 150,180.48			
T-543A	James D. Morrisey	\$ 6,683,640.40	4.80%	\$ 320,814.74	8.64%	\$ 577,466.53			
CM-444A	JMT	\$ 905,196.00	9.50%	\$ 85,993.62	2.80%	\$ 25,345.49			
CM-506A	ЈМТ	\$ 1,459,000.00	7.65%	\$ 111,613.50	2,40%	\$ 35,016.00			
CM-543A	JMT	\$ 752,729.58					30.60%	\$	230,335.25
C-506A	K.S. Engineers	\$ 1,156,622.33	63.38%	\$ 733,067.23	13.44%	\$ 155,450.04			
TTS-476A-1	Kyle Conti	\$ 4,128,641.00	0.09%	\$ 3,715.78	9.00%	\$ 371,577.69			
C-628B	Louis Berger Group	\$ 781,897.95					9.21%	\$	92,111.29
C-599A	McCormick & Taylor	\$ 259,868.37			0.01%	\$ 5,000.00			-1
DB-562A	M.L. Ruberton	\$ 344,492.68	8.30%	\$ 28,592.89	3.80%	\$ 13,090.72			
T-475A	Miniscalco	\$ 68,229.51	2.25%	\$ 1,535.16	1.20%	\$ 818.75			
TS-445A	Neshaminy Contractors	\$ 6,285,926.10	16.90%	\$ 1,062,321.51	2.70%	\$ 169,720.00			
TS-447B	Neshaminy Contractors	\$ 8,955,586.24	8.60%	\$ 770,180.42	2.58%	\$ 231,054.12			
C-437B	Parsons Brinkerhoff	\$ 2,254,674.00					22.54%	\$	508,203.52
C-437A	Pennoni Associates	\$ 764,181.39					24.00%	\$	183,403.53
C-556A	Pennoni Associates	\$ 323,615.98					25.21%	s	98,228.18
C-455B	Remington & Vernick	\$ 400,000.00					2.49%	\$	9,960.00
TS-444A	Road-Con	\$ 7,814,850.68	4.87%	\$ 380,583.23	0.31%	\$ 24,226.04			
T-639A	Road-Con	\$ 3,324,313.00			13.90%	\$ 462,079.51			
C-621A	Rummel, Klepper & Kahl	\$ 487,881.64	9.01%	\$ 43,941.24	3.16%	\$ 15,427.54			
T-624A	Sparwick	\$ 874,601.00	7.60%	\$ 66,469.68	0.75%	\$ 6,559.51			
C-440B	Stantec	\$ 728,011.79	4.75%	\$ 34,580.56	2.80%	\$ 20,384.33			
C-440A	Stantec	\$ 405,011.03	4.80%	\$ 19,440.53	6.60%	\$ 26,730.73			
C-600A	STV	\$ 800,000.00					12.60%	\$	100,800.00
CM-472A	STV	\$ 1,728,385.40					23.80%	\$	411,355.73
CM-474A	STV	\$ 291,172.17							
C-538A	STV	\$ 500,000.00	1.25%	\$ 6,250.00	31.20%	\$ 156,000.00			
CM-443A	STV	\$ 204,152.63	16.75%	\$ 34,195.57	11.00%	\$ 22,456.79			
CM-445A	STV	\$ 682,064.44					26.00%	s	177,336.75
CM-498A	STV	\$ 571,665.66	12.00%	\$ 68,599.88	2.40%	\$ 13,719.98			
C-453B	T & M Associates	\$ 1,000,000.00					18.90%	\$	189,000.00
C-07-11	Transystems	\$ 747,493.55					21.05%	s	157,347.39
C-447B	Transystems	\$ 666,016.64	8.00%	\$ 53,281.33	2.00%	\$ 13,320.33			
CM-476A	Trumbull	\$ 699,250.00	13.60%	\$ 95,098.00	6.10%	\$ 42,654.25			
C-505A	Urban Engineers	\$ 154,598.70					36.50%	s	56,428.53
C-539A	URS Corporation	\$ 265,070.69							